Merton Crime Pack



SW BCU Senior Leadership

<u>Team</u>



ROGER ARDITTI
Superintendent
Neighbourhoods Lead



GAVIN BOLTON T/Superintendent HQ Lead



Clair Kelland SWBCU Commander



ANDREW WADEY
Detective Superintendent
Public Proctection Lead



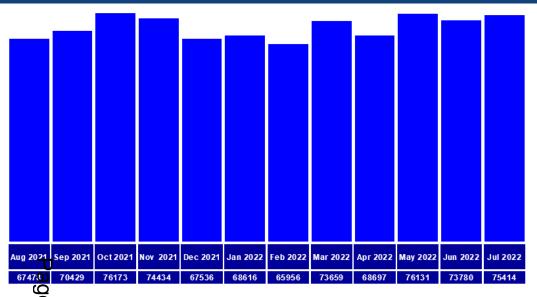
LUKE MOONEY Superintendent Response Lead



SUZANNE JORDAN
Detective Superintendent
Investigations Lead



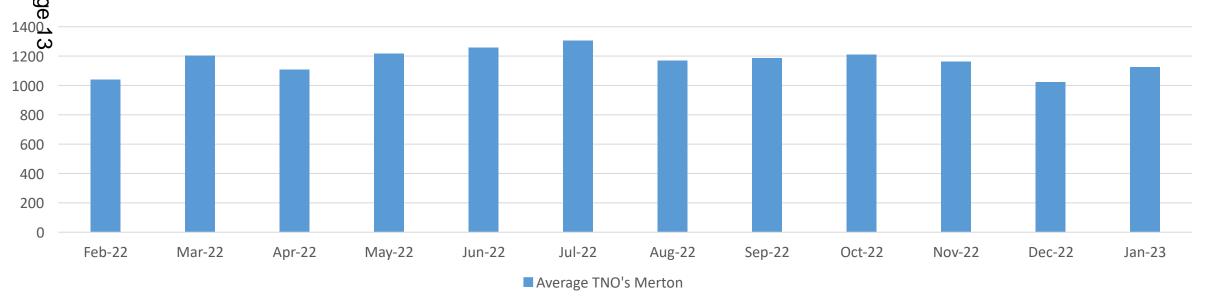
Total Notifiable Offences MPS Comparison



MPS August 2020 to July 2021 TNO Total = **777787**

MPS August 2021 to July 2022 TNO Total = **858303**

Average TNO MPS wide increased by 10% over 12 months period from August 2021 to July 2022 across MPS





Total Robbery Offences MPS Comparison

	Jan	Feb	Mar	Apr	May	Jun	Jul	Aug	Sep	Oct	Nov	Dec	
Merton 21-22	28	31	37	23	24	25	24	21	39	37	24	17	Total – 330
Merton 22-23	25	36	43	35	43	43	41	31	53	66	63	28	Total – 507
MPS 21-22	1,473	1,345	1,690	1,722	1,795	1,933	1,906	1,977	2,278	2,364	2,285	2,021	Total – 22,789
ည္ MPS 22-23	2,087	1,980	2,080	1,935	2,463	2,411	2,478	2,338	2,187	2,751	2,533	2,369	Total – 27,612

MPS wide we have seen an overall increase in Robbery offences which has spilled into the Merton borough.

Offences per 1,000 pop.

3.1

12 months (ending December 2022)
compared to previous 12 months (ending
December 2021):

▲21.2%

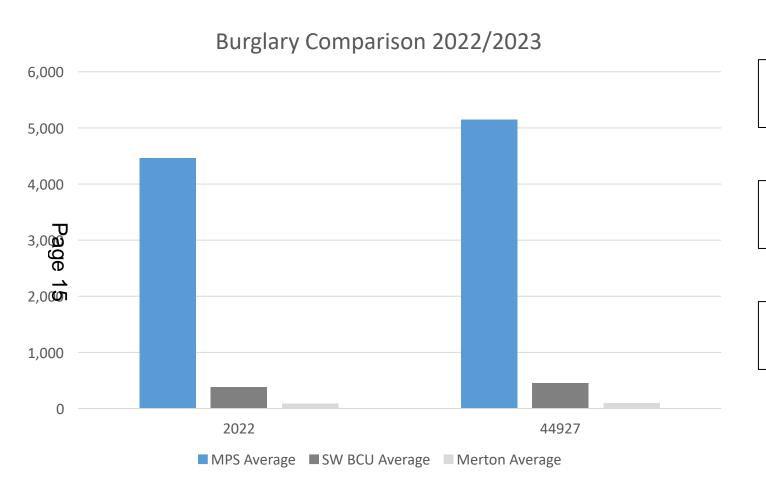
December 2022 compared to November 2022:

V6.5%

Whilst reducing violence and 'Less Crime' remains one of our local priorities in SWBCU, and more specifically in Merton – we have recently disrupted some high harm offenders in this area with positive convictions resulting in lower offence rate in this area.



Total Burglary Offences MPS Comparison



MPS Average 2022 – **4,461** MPS Jan 23 – **5,146**

SW BCU Average 2022 - **376** SW BCU Jan 23 - **455**

Merton Average 2022 – **81** Merton Jan 23 - **98**

Merton Stats Overview

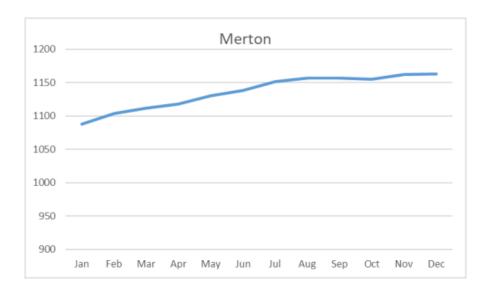
January 2022 – December 2022 **TNO's**

August 2022 to January 2023

Page 16

Stop and Search
volume:
1,009
29.8% positive

outcome rate.



Total TNO's over financial year 2021/2022 - 13,299

Total TNO's over financial year 2020/2021 - 14,538

January 2022 – December 2022 **Total I calls** - 6,884 **In Target** - 5,486 **79.7%**

January 2021 – December 2021 **Total I calls** – 6,437 **In Target** – 5,163 **80.2%**

